Ohio Music Teachers Association <sup>Middle</sup> West District



Music Evaluation Day

Musician Syllabus revised 2011

# TABLE OF CONTENTS

Iles and Regulations1
-----------------------

Leve	el Requirements	
	Level I	3
	Level II	5
	Level III	7
	Level IV	9
	Level V	11
	Level VI	1:
	Level VII	1
	Level VIII	

erms17
--------

Forms	
-------	--

History2			
Periods of Music History and Composer Classifications	21		
Concert Pianists of the Twentieth Century			
Style Characteristics	23		

Fingerings for	Scales and	Arpeggios2	26
----------------	------------	------------	----

# MUSIC EVALUATION DAY RULES AND REGULATIONS

- 1. MED is a musical event consisting of four parts: 1. performance, 2. sight reading, 3. practical keyboard musicianship, 4. written theory, history, ear training, terms and forms. A student must participate in all four parts to be eligible to receive an award. Students may enter the evaluations at any level their teacher feels appropriate. No association between the student's age or grade in school or years of music study should be made.
- ALL TEACHERS who enter students in MED must be members in good standing of the Middle West District of the Ohio MTA. A student must have studied with the same member teacher a minimum of six months.
- 3. All pianists must perform from memory.
- 4. The student will provide the judge with one published copy of each selection with measures numbered. Reproductions (either by hand or by machine) of printed music cannot be used. The only exception to this rule is for music which is currently out of print or still in manuscript (not published). In either case the student must present written permission from the publisher or copyright holder to copy the music. Any infraction of this rule will result in the disgualification of the student.
- 5. Students will be examined on specific material for the level in which they enter. It is assumed that students will be proficient with material from previous levels. Exception: the written test will include questions regarding terms, forms, and history from the current level and all previous levels.
- Award plaques will be issued to students who have successfully completed all four parts of the level.

Information contained in this syllabus is for the use of Ohio MTA members only.

NOTES

•

## LEVEL I REQUIREMENTS

(generally K - 3rd grade)

**PERFORMANCE:** Time limit - 6 minutes

Three memorized selections in contrasting style and at least 8 measures long. **REQUIRED KEYS:** MAJORS: F C G D A E

### **KEYBOARD MUSICIANSHIP:**

Scales: Major five-note scales ascending and descending, HT Chords: Tonic major triads in root position broken and blocked, HS or HT Cadence: Choose <u>one</u> of the following HS or HT:

- (1) I--V--I root position triads
- (2) I--V $_{3}^{6}$  --I (open 5ths and 6ths are an option) (3) I--V $_{5}^{6}$ --I
- Arpeggios: Tonic major triads, two octaves, hand-over-hand, ascending and descending

## WRITTEN:

#### Ear Training:

Recognize highness and lowness of pitch using wide intervals. Recognize melodic direction (up, down, repeated).

### Theory:

Identify notes on the grand staff using the range bass clef C to treble C

Spell the musical alphabet, forward or backward, stepping or

skipping from any letter.

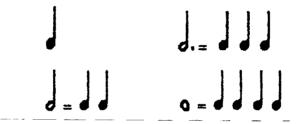
Spell major five-note scales.

Name tonic (I) and dominant (V) root tones.

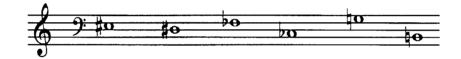
Identify on the staff the following intervals in either direction: 2nds, 3rds, 4ths and 5ths.

Notate line and space notes using quarter, half and whole notes.

Demonstrate an understanding of the following note values



Write the following symbols with correct staff placements:



- Terms: See Term Level 1
- Forms: Will be omitted at this level
- History: Will be omitted at this level

## SIGHT READING: two examples

Length:	8 measures					
Meters:	2 3 4					
	4 4 4					
Hand Position:	Stationary					
Rhythms:	Quarter, half, dotted half and whole notes					
Tonalities:	White keys only					
Melodic Texture:	Hand-to-hand single notes (no chords or					
	harmonic intervals)					
Special Features:	Legato, no key signatures, no accidentals					

#### LEVEL II REQUIREMENTS

(generally K - 3rd grade)

**PERFORMANCE:** Time limit - 6 minutes

Three memorized selections in contrasting style and at least 16 measures long. **REQUIRED KEYS:** MAJORS: F C G D A E

## **KEYBOARD MUSICIANSHIP:**

Scales: Choose one of the following

- (1) Major tetrachords (alternating hands) ascending and descending
- (2) Major scales, one octave, ascending and descending, HS or HT

**Chords:** Tonic major triads in root position broken and blocked, HS or HT **Cadence:** Choose <u>one</u> of the following blocked chords HS or HT:

(1) I--V--I root position triads

(2) 
$$|--V_6 --|$$
  
(3)  $|--V_6 --|$   
5

**Arpeggios:** Tonic major triads, four octaves, hand-over-hand, ascending and descending.

Harmonization: Harmonize right hand melody using I and V<sup>7</sup> two-note chord in C or G Major keys.

#### WRITTEN:

#### Ear Training:

Recognize major and minor chord and five-note scale qualities.

Recognize melodic direction (up, down, repeated).

Recognize steps (2nds) and skips (3rds).

Recognize same and different rhythmic patterns.

#### Theory:

Identify notes on the grand staff

Spell scales ascending one octave.

Notate tonic (I) and dominant (V) triads in root position.

Name and identify sharps, flats and naturals on the grand staff

Notate and identify the following intervals in either direction:

2nds, 3rds, 4ths, 5ths




Provide rhythmic solutions for 2 3 4 meters: 4 4 4

Fill in incomplete measures.

Add bar lines in the proper places.

Notate the following symbols with correct staff placement:



Test may also include Level I symbols

Terms: See TERMS for Levels I and II

Forms: Will be omitted at this level

History: Will be omitted at this level

SIGHT READING: Two examples

Rhythms: Quarter, half, dotted half and whole rests

Special Features: Use of accidentals

All other categories are the same as Level I

#### LEVEL III REQUIREMENTS

(generally 4th - 6th grade)

#### **PERFORMANCE:** Time limit - 8 minutes

Three memorized selections in contrasting style by different composers and at least 16 measures long.

**REQUIRED KEYS:** MAJORS: F C G D A E B

#### KEYBOARD MUSICIANSHIP:

Scales: All scales, two octaves ascending and descending, HS or HT

Chords: Tonic major chords and inversions blocked, ascending one octave, HS

or HT

Cadence: Choose one of the following blocked chords HS or HT:

(1) 
$$|-1| \vee 6 - |-1| \vee 6 - |-1|$$
  
4 3  
(2)  $|-1| \vee 6 - |-1| \vee 6 - |-1|$   
4 5

Arpeggios: Root position tonic triads, two octaves with thumb tuck

ascending and descending, HS or HT

Harmonization: Harmonize right hand melody using I, IV6, V6 or V6 in keys of F, C or G

Major.

4 3 5

#### WRITTEN:

Ear Training:

Recognize the following intervals: M3 P4 P8 P5 Recognize major and minor chord and scale qualities. Match written rhythmic patterns to patterns played in meters. Identify a five-note melody as ascending or descending by matching the written pattern with the pattern played. Recognize chord tones: root, third, fifth after hearing the chord played broken and blocked.

#### Theory:

Identify notes on the grand staff

Notate and identify half steps and whole steps.

Notate ascending scales

Notate tonic triads and inversions.

Notate tonic (I), sub-dominant (IV), and dominant (V) chords in root position.

Identify the intervals M3 P4 P5 P8

Demonstrate an understanding of the following ties, notes and rests:

.

Provide rhythmic solutions for the following meters:

2 3 4 4 4 4

Fill in incomplete measures with notes and rests. Add bar lines in the proper places.

Terms: See TERMS Levels I, II, III.

Forms: See FORMS Level II.

History: See HISTORY.

List the 4 main periods of music history.

List and classify the 2 required composers for each of the 4 main periods of history. Total: 8 composers.

## SIGHT READING: two examples

Length:	8-12 measures				
Meters:	2 3 4				
	4 4 4				
Hand Position:	Stationary with simple crossings and extensions				
Rhythms:	Notes and corresponding rests:				
	quarter, half, dotted half, whole, two-eighths,				
	and four -eighths (no single eighths)				
	Ties on the four basic note values				
Tonalities:	F C G D A majors with key signatures				
Melodic Textures:	Single notes and harmonic intervals (2nds-6ths)				
Accompaniment Style	: Simple linear, with no triadic or contrapuntal textures				
Special Features:	Legato, grand staff setting (no changing clefs),				
	accidentals				

#### LEVEL IV REQUIREMENTS

(generally 4th - 6th grade)

#### PERFORMANCE: Time limit - 10 minutes

Three memorized selections representing 3 of the 4 stylistic periods: Baroque, Classical, Romantic and Modern. It is recommended that one selection be a movement of a sonatina.

#### **REQUIRED KEYS:** MAJORS: F C G D A E B F# C#

HARMONIC MINORS: a d e b

#### **KEYBOARD MUSICIANSHIP:**

Scales: All scales, two octaves ascending and descending, HS or HT MM  $\downarrow$  = 80 in eighths

Chords: Tonic (I), Sub-Dominant (IV) and Dominant (V) triads and their inversions blocked, ascending and descending one octave, HT

Cadence: Choose one of the following blocked chords HS or HT:

(1)  $1-[V_{6-1}-V_{6-1}]$ 4 3 (2)  $1-[V_{6-1}-V_{6-1}]$ 4 5

Arpeggios: Root position tonic triads, two octaves with thumb tuck

ascending and descending, HT MM  $\downarrow$  = 60 in eighths

Harmonization: Harmonize right hand melody using given chord symbols in a smooth progression

in the keys of F, C or G Major or a minor using Roman numerals 1 IV V7

#### WRITTEN:

#### Ear Training:

Recognize intervals: M2 m2 M3 m3 P4 P5 M6 P8.
Match written rhythmic patterns to patterns played in meters.
Match written five-note melodic patterns to patterns played within major five-note scales.
Recognize chord tones: root, third, fifth after hearing the chord played broken and blocked.

#### Theory:

Notate and identify ascending and descending scales. Notate and identify key signatures. Identify M2 m2 M3 m3 P4 P5 M6 P8 above any white key. Notate tonic (1), sub-dominant (IV), and dominant (V) chords in all positions. Demonstrate an understanding of the following note and rest values:

# ען דע יינע יינע יינע ען דו ניידע יינע יינע

Provide rhythmic solutions for the following meters:

2 3 4 3 6 4 4 4 8 8

Fill in incomplete measures with notes and rests. Add bar lines in the proper places. Add time signatures to given measures

Terms: See TERMS Levels I, II, III, IV,

Forms: See FORMS Level III, IV

## History: See HISTORY.

List the 4 main periods of music history.

List and classify the 2 required composers plus 1 more of your choice from the list for each of the 4 main periods of history. Total: 12 composers.

## **SIGHT READING:** two examples

Length:	16-24 measures					
Meters:	2 3 4					
	4 4 4					
Hand Position:	Shifting positions					
Rhythms:	Add dotted quarter, single eighth note and rest					
Tonalities:	F C G D A E majors and a d e minors with key					
	signatures					
Melodic Textures:	Linear/chordal with scale passages within the octave					
Accompaniment Style	: Triadic/homophonic root position or closed position					
	cadential harmony (I, IV 6, V 6, or V 6)					
	4 5					
Special Features:	Legato and staccato					

#### LEVEL V REQUIREMENTS

(generally 7th - 9th grade)

#### PERFORMANCE: Time limit - 10 minutes

Three memorized selections representing 3 of the 4 stylistic periods: Baroque, Classical, Romantic

and Modern. It is recommended that one selection be a movement of a sonata or sonatina. **REQUIRED KEYS:** MAJORS: C G F  $B^{\flat}$   $E^{\flat}$   $A^{\flat}$   $D^{\flat}$   $G^{\flat}$   $C^{\flat}$ 

HARMONIC MINORS: g c f

#### **KEYBOARD MUSICIANSHIP:**

Scales: Parallel motion scales two octaves, ascending and descending, HT

MM  $\downarrow = 60$  in sixteenth notes.

Chords: Play BOTH of the following:

- (1) Tonic (I), Sub-Dominant (IV) and Dominant (V) triads and their inversions blocked, ascending and descending one octave, HT
- (2) Major-augmented-major-minor-diminished triad

sequence (built on any pitch), blocked, root position, HT

Cadence : Choose one of the following blocked chords HS or HT:

(1) 
$$I = IV_{4}^{6} = 1 = -V_{4}^{6} = 1$$
, blocked chords, H<sup>2</sup>  
(2)  $I = IV_{4}^{6} = 1 = -V_{4}^{6} = 1$ 

Arpeggios: Root position tonic triads, two octaves with thumb tuck

ascending and descending, HT MM  $\downarrow = 80$  in eighth notes

Harmonization: Harmonize right hand melody using given chord symbols in a smooth progression adding the keys of c minor and g minor.

#### WRITTEN:

Ear Training:

I

Recognize intervals: M2 m2 M3 m3 P4 P5 M6 M7 P8 Recognize major and minor chord progressions:

$$-1V6-1$$
  $1-V6-1$   $1-1V6-1 - V6-1$ 

Match written rhythmic patterns to patterns played in  $\frac{3}{2}$  and  $\frac{4}{2}$  meters.

Match written five-note melodic patterns in major and minor keys to patterns played within an octave span.

Theory:

Notate and identify ascending and descending scales.

Notate and identify M2 m2 M3 m3 P4 P5 M6 M7 P8 above any white key. Notate and identify tonic (1), sub-dominant(IV) and dominant(V) chords in all positions.

Notate and identify major, minor, augmented and diminished triads in root position.

Notate and identify dominant seventh chords in root position.

Provide rhythmic solutions for the following meters:

2 3 4 3 6 9 4 4 4 8 8 8 Fill in incomplete measures with notes and rests. Add bar lines in the proper places.

Add time signatures to given measures.

Terms: See TERMS Levels I, II, III, IV, V

Forms: See FORMS Levels III, IV, V

#### History: See HISTORY

List the 4 main periods of music history and their approximate dates.

List and classify the 2 required composers plus 2 more of your choice from the list on page 21 for each of the 4 main periods of history. Total: 16 composers.

Name any 2 concert pianists listed on page 22.

#### **SIGHT READING:** (two examples)

Length:	16-36 measures				
Meters:	2 3 4 6 3				
	4 4 4 8 8				
Rhythms:	Add triplets				
Tonalities:	F C G D A E B majors and a d e g c minors with key				
	signatures				

Melodic Textures: Linear/chordal with scale passages exceeding one octave Special Features: Staff setting: grand staff or both hands in same clef Accompaniment Style: Add Alberti bass and inverted chords

#### LEVEL VI REQUIREMENTS

(generally 10th - 12th grade)

**PERFORMANCE:** Time limit - 12 minutes

Three memorized selections representing 3 of the 4 stylistic periods: Baroque, Classical, Romantic and Modern.

**REQUIRED KEYS: MAJORS: ALL MAJOR SCALES** 

HARMONIC MINORS: bb, eb, ab, t# c#

#### **KEYBOARD MUSICIANSHIP:**

Scales: Parallel motion scales, four octaves, ascending and descending, HT

MM  $\downarrow = 80$  in sixteenth notes.

**Chords:** (1) Tonic (I), Sub-Dominant (IV) and Dominant 7th (V7) triads and their inversions blocked, ascending and descending one octave. HT

(2) Major-augmented-major-minor-diminished triad

sequence (built on any pitch). blocked, root position, HT

Cadence: Choose one of the following:

(1) 1--1V6--1--V6--1 in closed position. HT
 4 3
 (2) 1--1V<sup>6</sup>--1--V<sup>6</sup>--1 in closed position, HT

Arpeggios: Root position tonic triads, four octaves, ascending and descending HT

MM  $\downarrow$  = 100 in eighth notes

Harmonization: Harmonize right hand melody using chord symbols in a smooth progression in any given Major key.

#### WRITTEN:

#### Ear Training:

Recognize intervals: M2 m2 M3 m3 P4 A4/d5 P5 M6 m6 M7 m7 P8 Recognize triads and dominant seventh chords in major and minor progressions: 1--IV--1; 1--V7--1; 1--IV--1--V7--1 i--iv--i; i--V7--i; i--iv--i--V7--i Recognize chord qualities in root position: major-augmented; minordiminished; dominant seventh. 4 4 8 Match written rhythmic patterns to patterns played in , and meters. Complete the written melodic pattern by adding the last 2 notes of the pattern played by the examiner.

#### Theory:

Keys: All majors and harmonic minors Identify notes on the grand staff using the entire keyboard range. Notate and identify ascending and descending scales. Notate and identify key signatures. Notate and identify tonic (I), sub-dominant (IV) and dominant (V) chords in all positions. Notate and identify super-tonic (ii) and sub-mediant (vi) chords in all positions in all white major kevs. Notate and identify dominant seventh chords and inversions, (root position V7, first inversion V6, second inversion V4, and third inversion V4). 5 ٦ 2 Notate and identify major, minor, augmented and diminished triads in root position. Notate and identify M2 m2 M3 m3 P4 A4/d5 P5 M6 m6 M7 m7 P8 above any white key. Provide rhythmic solutions for the following meters: 2 3 4 3 6 12 2 4 4 4 8 8 8 2 Fill in incomplete measures with notes and rests. Add bar lines in the proper places. Add time signatures to given measures. Terms: (See TERMS Levels I, II, III, IV, VI) Forms: (See FORMS Levels III, IV, V, VI) History: (See HISTORY) List 4 main periods of music history and their approximate dates. Be prepared to recognize the 10 listed characteristics for each musical style. List and classify the 2 required composers plus 2 more of your choice from the list on page 21 for each of the 4 main periods of history - Total: 20 Name any 3 concert planists listed on page 22. SIGHT READING: (two examples) 16-36 measures Length:

Meters:	2	3	4	3	6	9		
	4	4	4	8	8	8		
Rhythms:	Ad	ld s	ixt	een	th a	and d	otted	l eighth notes and rests
Tonalities:	F	C ·	G	D.	A	ΕB	Bb	Eb majors and a d e g c b
minors with key signatures								
A						:		4 a

Accompaniment Style: Any accompaniment pattern

## LEVEL VII REQUIREMENTS

(generally 10th - 12th grades)

## **PERFORMANCE:** Time limit - 15 minutes

Two memorized selections representing 2 of the 4 stylistic periods:

#### Baroque

Classical, Romantic and modern.

**REQUIRED KEYS:** ALL MAJOR AND HARMONIC MINORS

### **KEYBOARD MUSICIANSHIP:**

Keys: All Major and harmonic minors

Scales: Parallel motion scales, four octaves ascending and descending, HT

MM  $\downarrow = 80$  in sixteenth notes

Chords: Seventh chords in sequence: Major seventh, Dominant seventh, minor seventh, half-diminished, fully diminished

Cadence: Same requirements as Level VI

Arpeggios: Triads and inversions, four octaves

ascending and descending, HT

Harmonization: Same requirements as Level VI

WRITTEN: Same requirements as Level VI plus:

Notate and identify supertonic (ii) and submediant (vi) in all positions in all Major keys

## SIGHT READING: (two examples)

Length:	24-56 measures
<b>Reading Range:</b>	Entire keyboard range
Meters:	All simple and compound and changing meters
Rhythms:	Add thirty-second notes and rests
Tonalities:	All major keys and white key minors
Special effects:	Staff setting: changing clefs

### LEVEL VIII REQUIREMENTS

(generally 10th - 12th grade)

## **PERFORMANCE:** Time limit - 15 minutes

Two memorized selections representing 2 of the 4 stylistic periods: Baroque,

Classical, Romantic and Modern.

## **REQUIRED KEYS:** ALL MAJOR AND HARMONIC MINORS

#### **KEYBOARD MUSICIANSHIP:**

Scales: Parallel motion scales, Four octaves, ascending and descending, HT

MM  $\downarrow = 100$  in sixteenth notes.

Chords: 4 note major and minor chords, broken and blocked, one octave, ascending and descending, HT example: c e g c; e g c e; g c e g; c e g c

Cadence: I -- vi -- IV -- ii6 -- 16 -- V7 -- 1 (Major keys only)

4

RH chords and LH bass tones

Arpeggios: (1) Triads and inversions, four octaves, ascending and descending, HT

MM  $\downarrow$  = 80 in sixteenth notes

## <u>AND</u>

(2) Dominant seventh chords, four octaves, ascending and

descending root position, HT, MM  $\downarrow$  = 80 in sixteenth notes

## Harmonization: Same as Level VI

#### WRITTEN:

Same requirements as Level VII plus Notate and identify mediant (iii) in all positions in all Major keys Name any 4 concert pianists listed on page 22

## **SIGHT READING:** (two examples)

Length:	24-56 measures	
Meters:	All simple and compound and changing meters	
Rhythms:	Any rhythmic values	
Tonalities:	All major and minor keys	
Texture:	Any	
Special Features: Ornamentation (trills, mordents and turns)		

#### TERMS

LEVEL | Forte, f - loud Piano p - soft Staccato - detached or disconnected Legato - smooth or connected Ritardando (ritard, rit.) - gradually slowing down LEVEL II Mezzo forte, mf - moderately loud Mezzo piano, mp - moderately soft Fortissimo, ff - very loud Pianissimo, pp - very soft Decrescendo, Diminuendo, dim (>>) - gradually becoming softer Tempo - the speed of the beat of a composition

Tie - a curved line joining two notes on the same line or space

Da Capo al Fine, D.C. al Fine - return to the beginning and play to the end (Fine)

## LEVEL III

Accent (>) - emphasis or stress on a tone

Andante - a walking tempo

Moderato - a moderate tempo between andante and allegro

Allegro - a fast tempo

Phrase - a musical thought or sentence

a tempo - return to the original tempo

Fermata - hold a note or rest longer than its value

Dynamics - loudness or softness in music

()) and play to the end (Fine) Dal segno al Fine, D.S. al Fine - return to the sign Accidental - a symbol that raises or lowers a note (sharp #, flat \_\_\_\_\_ natural q)

#### Level IV

Cadence - a progression of notes or chords that gives the effect of ending a passage of music Andantino - slightly faster than andante Allegretto - slightly slower than allegro Vivace - lively, very quick Accelerando - gradually becoming faster Rallentando - gradually becoming slower Sforzando, sfz - strong accent Poco - a little Grazioso - gracefully Cantabile - singing style Dolce - sweetly Level V Largo - very slow, stately and broad Adagio - slow, between Andante and Largo Presto - very fast Subito - suddenly Molto - much Piu mosso - more motion Meno mosso - less motion Enharmonic - tones that sound the same on the piano but are spelled differently Sequence - a repeated melodic pattern starting on different pitches Ornaments - notes which embellish a melody Opus, Op. - term indicating the order in which a composer's works were written or published Chromatic - movement by semitone/half steps Level VI Articulation - the manner in which notes are played and released Senza - without Leggiero - lightly Rubato - rhythmic flexibility for expressive effect Marcato - marked, emphasized Tenuto - hold notes for their full value Sempre - always Simile - in the same manner Modulation - change of key within a composition Cadenza - a brilliant virtuoso passage, sometimes improvised, for solo instrument or voice Syncopation - an emphasis on off-beats or weak beats; the shifting of accents to beats that are not normally accented Sostenuto - sustained tones or slower tempo

Lento - slow, between Largo and Adagio

LEVEL III

3

Minuet - a graceful courtly dance of French origin in A meter.

Movement - a self-contained section of a larger composition.

Sonatina - a samll sonata consisting of 1-4 movements.

Binary form - a form consisting of 2 sections; AB.

Ternary form - a form consisting of 3 sections; ABA.

## LEVEL IV

Rondo - a composition in which the theme (first section) returns repeatedly after the presentation of contrasting interludes: ABACA. It is often used for the last movement of a classical sonata, concerto or symphony.

Waltz - a dance in triple meter with a strong emphasis on the downbeat.

Toccatina - a short toccata; a keyboard composition emphasizing technical virtuosity.

- Etude a study; a piece designed to help the performer develop his technical abilities generally in one particular area.
- Theme and variations a form in which the theme or tune is followed by a number of varied versions.

## LEVEL V

- Sonata a composition usually for solo instrument, consisting of 2 to 4 independent movements in contrasting moods, keys, tempos and forms.
- Sonata allegro form a form developed during the Classical period; usually occurs as the first movement of a sonata or other instrumental composition; consists of 3 principle sections: Exposition, Development and Recapitulation.
- Exposition the first section of a sonata allegro form, consisting of 2 contrasting themes, the first in the tonic key, the second usually in the dominant if the tonic is major, or the relative major if the tonic is minor.
- Development the middle section of sonata allegro form. Thematic material of the exposition is developed. New themes and keys may be introduced.
- Recapitulation the third section of sonata allegro form. Thematic material initially heard in the exposition is restated in the tonic key.
- Coda the closing section sometimes added as a rounding off rather than an integral part of the form.
- Invention a short piece in contrapuntal style, often developing a single motive in 2 or more voices.
- Prelude a piece written to be played as an introduction, i.e. before a church service or before another composition, particulary a fugue or suite; a title used in 19th century compositions by Chopin and others for expressive piano pieces (character pieces).

## LEVEL VI

Character piece - a short composition designed to express a definite mood or programmatic idea.

- Baroque suite an instrumental form consisting of several contrasting dance movements in the same key and in binary form. The four basic movements are: allemande, courante, sarabande and gigue.
- Opera a sung drama; a staged work whose actions and conversations are given to solo singers and choruses accompanied by instruments.

Chamber music - music for a small ensemble with one performer per part.

Symphony - a sonata for orchestra usually in 4 movements; the chief orchestral form of the Classical and Romantic periods.

Concerto - a sonata for solo instrument and orchestra, usually in 3 movements.

Fugue - a contrapuntal composition or process based on a theme (subject) which is stated at the beginning in one voice/part alone, then imitated by the other voices or parts in close succession; this theme reappears throughout the piece in various keys and in one voice/part or another.

## PERIODS OF MUSIC HISTORY AND COMPOSER CLASSIFICATIONS

## BAROQUE PERIOD

(1600-1750)

 Required:

 J.S. Bach (1685-1750)

 Handel (1685-1759)

 Additional:

 Byrd (1543-1623)\*

 F.Couperin (1668-1733)

 Frescobaldi (1583-1643)

 Froberger (1616-1667)

 Pachelbel (1653-1706)

 Rameau (1683-1764)

 D.Scarlatti (1685-1757)\*\*

 Soler (1729-1783)\*\*

 Telemann (1681-1767)

## CLASSICAL PERIOD

(1750-1820)Required: W.A. Mozart (1756-1791) Haydn (1732-1809) Additional: C.P.E. Bach (1713-1788)\* J.C.Bach (1735-1782) Beethoven (1770-1827)\*\* Benda (1722-1795) Clementi (1752-1832) Czerny (1791-1857) Diabelli (1781-1858) Hummel (1778-1837)\*\* Kuhlau (1786-1832) Turk (1756-1813) Weber (1786-1826)

## ROMANTIC PERIOD

(1820 - 1900)

Required: R. Schumann (1810-1856) Chopin (1810-1849) Additional: Albeniz (1860-1909) Brahms (1833-1897) Burgmuller (1810-1836) Buson (1866-1924)\*\* Dvorak (1841-1904) Faure (1845-1924) Gottschalk (1829-1869) Granados (1867-1916) Gretchaninoff (1864-1956) Grieg (1844-1908) Gurlitt (1820-1901) Heller (1813-1888) Liszt (1811-1886) MacDowell (1861-1908) Mendelssohn (1809-1847) Moszkowski (1864-1925) Mussorgsky (1839-1881) Schubert (1797=1828)\* Saint-Saens (1865-1921) Sibelius (1865-1957) Tchaikowsky (1840-1893)

## MODERN PERIOD (1900-PRESENT)

Required: Bartok (1881-1945) Prokofiev (1891-1953) Additional: Barber (1910-1981) L.Bernstein (1918-1990) Cage (191201992) Copland (1900-1990) Crumb (1929-) Debussy (1862-1918) Dello Joio (1913-2008) Gershwin (1898-1937) Ginastera (1916-1983) Griffes (1884-1920) Hindemuth (1895-1963) lbert (1890-1962) lves (1874-1954) Kabalevsky (1904-1987) Khatchaturian (1903-1978) Messiaen (1908-) Milhaud (1892-1974) Muczvnski (1929-) Persichetti (1915-1987) Poulenc (1899-1963) Rachmaninoff (1873-1943)\* Ravel (1875-1937) Satie (1866-1925) Schoenberg (1874-1951) Scriabin (1872-1915)\* Shostakovitch (1906-1975) Starer (1924-2001) Stravinsky (1882-1971) Tansman (1897-1986) Tcherepnin (1899-1977) Villa-Lobos (1887-1959) Mehern (1883-1945)

\*A significant portion of this composer's works represents the style characteristics of the period prior to the one in which he is listed.

\*\*A significant portion of this composer's works represents the style characteristics of the period following the one in which he is listed.

## CONCERT PIANISTS OF THE TWIENTIETH CENTURY

Claudio Arrau Vladimir Ashkenazy Emmanuel Ax Gina Bachauer Jorge Bolet Alfred Brendel John Browning Van Cliburn Micha Dichter Leon Fleisher Walter Glieseling Glenn Gould Gary Graffman Alpin Hong Myra Hess Vladimir Horowitz Alicia de Larrocha Garrick Olsson Murray Perahia Menahem Pressler Sergei Rachmaninoff Sviatoslav Richter Santiago Rodriguez Artur Rubinstein Artur Schnabel Peter Serkin Rudolf Serkin Mitsuko Uchida Andre Watts Earl Wild Daniel Barenboim

# STYLE CHARACTERISTICS

## THE BAROOUE PERIOD (1600-1750):

Baroque music can be divided into two different styles: the Stile Antico (old polyphonic style of the 16th century) and the Stile Moderno ( the new homophonic style of the 17th century). The music of this period reflects the excessive elaboration and embellishment of decorative art. Three main schools of composition made unique contributions to the Baroque period and provide valid stylistic distinctions: (1) the lyric, vocally-oriented Italian school; (2) the elegant, refined style of the French; and (3) the contrapuntal, instrumentallyoriented German school. Many new vocal and instrumental forms were developed during this period due primarily to: the establishment of the major-minor tonal system; the increased importance of secular music; and the development of new instruments, instrumental techniques, and instrumental combinations. Keyboard music was composed for the harpsichord, clavichord and organ. Important keyboard forms that were developed during this period include the following: dance suite consisting of sectional dance movements in binary form (allemande, courante, sarabande, gigue, etc.), prelude, toccata, fantasia, theme and variations and fugue. Keyboard sonatas are based on a binary form and utilize one movement (esp. D. Scarlatti). Specific characteristics of Baroque music include: long melodic lines with characteristic figurations, imitative counterpoint, terraced dynamics and echo effects, ornamentation, figured bass and prominent tonic-dominant relationships. Finally, music was intended for three types of audiences: religious music for the churches, chamber music for the courts of nobility and theatrical music, especially opera, for the general public.

- 1. Polyphonic texture
- 2. Major-minor tonal system established
- 3. Beginning of opera
- 4. Fugue
- 5. Suite

## THE CLASSICAL PERIOD (1750-1820):

Classical music is characterized by a series of balance and unity and a refinement of expression. Music was written for concert halls, amateur performances in the home and the courts of nobility. Simple flowing melodies move toward predictable cadences and create distinctive thematic sections within a highly unified formal structure. Significant multi-movement instrumental forms were developed and include: the orchestral symphony, the classical concerto, the string quartet and the keyboard sonata. The opening movement of each of these works generally begins with a fast movement and follows a basic structural plan known as the sonata-allegro form. Characteristics of Classical music

- 6. Toccata
- 7. Terraced dynamics
- 8. Ornamentation
- 9. Harpsichord and clavichord
- 10. Figured bass

include: well-defined melodic lines and contrasting themes, regular and clearly defined phrases, homophonic textures utilizing standardized accompaniment patterns, rhythmic regularity, harmonic simplicity often based solely on triadic harmonies, crescendo and decrescendo dynamic effects, an increased dynamic range, and less ornamentation than the Baroque. The invention and the development of the piano in the second half of the 18th century is especially significant.

- 1. Sonata allegro form
- 2. Multi-movement instrumental forms
- 3. Piano replaces harpsichord
- 4. Symmetrical phrasing
- 5. Crescendo and descrescendo dynamic effects
- 6. Homophonic texture
- 7. Balance, unity, refinement
- 8. Rhythmic regularity
- Well-defined melodic lines and contrasting themes effects
   Harmonic simplicity

#### THE ROMANTIC PERIOD (1820-1900):

The social and political changes that were a direct result of the French Revolution (1789-1794) set the stage for the Romantic period with an increased emphasis on freedom of thought and expression. Composers reacted to the new freedoms and emotionalism of the period by expressing their most intense personal emotions and the poetic nature of man. The expression of a strong patriotic spirit and the use of folk songs gave rise to nationalism. Composers were no longer under the patronage of the courts or the church. The balance and clarity of phrases and musical forms of the previous era gave way to greater formal freedom as composers adapted these forms to fit their expressive needs. Characteristics include: subjective, warm, personal melodies; the emergence of the character piece and the use of programmatic titles; rich harmonic color; the expansion of tonality through chromaticism and modulations; more abundant use of expressive indications and effective use of dynamic possibilities; a greater variety of articulations; greater technical demands;and the use of rubato. The emergence of the piano as a solo instrument was a significant development of this period.

- 1. Virtuoso performers
- 2. Nationalism
- 3. Chromaticism
- 4. Remote modulations
- 5. Rubato
- 6. Individuality, subjectivity, emotionalism
- 7. Programmatic music
- 8. Character piece
- 9. Rich harmonic color
- 10. Increased use of expressive indications

## THE MODERN PERIOD (1900-PRESENT):

The Contemporary period is an ever-changing scene of diverse musical developments. More music is being composed and performed than ever before and there are many opportunities for performance. 20th century musical composition represents a variety of styles that range from conservative to experimental. These styles include: impressionism, twelve-tone music, electronic or synthesized music, chance or aleatoric music, jazz, neoclassical, neo-baroque, and post-romanticism. Composers have sought new musical forms, notational techniques, and new tonal systems. Identifiable key centers and consonance have been replaced with atonality and unresolved dissonant sonorities that stretch the boundaries of the diatonic system. Characteristics include: a variety of musical forms including both free and prescribed patterns, a frequent use of chromaticism, polytonality, a wide range of melodic sources, irregular phrase lengths, unusual and complex rhythmic effects, a frequent disregard for traditional chord progressions and unusual musical effects.

- 1. Electronic or synthesized music
- 2. Percussive qualities exploited
- 3. Rhythmic complexity
- 4. Twelve-tone or serial music
- 5. Atonality
- 6. Polytonality
- 7. Impressionism
- 8. Dissonance
- 9. Chance or aleatoric music
- 10. Unusual musical effects

#### SCALE FINGERINGS

#### <u>SCALE</u>

FINGERING

C, G, D, A, E MAJOR	R.H.12312345
c, g, d, a, e minor	L.H. 54321321
B MAJOR	R.H.12312345
b minor	L.H. 43214321
FMAJOR	R.H.12341234
f minor	L.H. 54321321
F# MAJOR	R.H.23412312
	L.H. 43213214
C# MAJOR	R.H.23123412
	L.H. 32143213
	R.H.41231234
	L.H. 32143213
E MAJOR	R.H.31234123
	L.H. 32143213
A <sup>b</sup> MAJOR	R.H.34123123
c#, g# minor	L.H. 32143213
f# minor	R.H.34123123
	L.H. 43213214
b <sup>b</sup> minor	R.H.41231234
	L.H.21321432
e <sup>b</sup> minor	R.H.31234123
	L.H.21432132

## ARPEGGIO FINGERINGS

F, C, G MAJOR	R.H.1235
f, c, q, d, a, e, b, e <sup>b</sup> minor	L.H. 5421
D, A, E, B, F# MAJOR	R.H.1235
	L.H. 5321
C#, E <sup>b</sup> , A <sup>b</sup> MAJOR	R.H.4124
f#, c#, g# minor	L.H. 2142
B <sup>▶</sup> MAJOR	R.H.4124
	L.H. 3213
b <sup>b</sup> minor	R.H.3212
	L.H. 3213

When appropriate, alternate fingerings at the bottoms and tops of scales and arpeggios are acceptable.